

Quick Reference Card

Muse[™] Human CD8 T Cell Kit MIM100102

For use in laboratory research studies to determine the CD8 T cell count, total lymphocyte count, and CD8 cell percent of lymphocytes in human whole blood and PBMC samples

CAUTION: This kit should not be used for patient diagnosis or patient management. For Research Use Only; not for use in diagnostic procedures.

Storage Conditions

Store the Muse[™] Human CD8 T Cell Cocktail and 1X Assay Buffer BA at 2 to 8°C, protected from light.

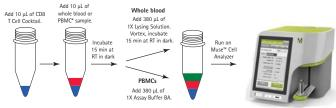
Kit Components

- Muse[™] Human CD8 T Cell Cocktail (Part No. 4700-1625, 100 tests/vial)
- Human 1X Lysing Solution (Part No. 4700-1620, 100 tests/vial)
- 1X Assay Buffer BA (Part No. 4700-1360, 100 tests/vial)

Materials Recommended

- Muse[™] Cell Analyzer
- Whole blood or PBMC samples
- Micropipettors
- Disposable micropipettor tips
- Microcentrifuge tubes with screw caps, 1.5 mL (VWR Catalog No. 16466-030, or equivalent)
- Vortex mixer

Assay Protocol



* PBMC samples should be in 1X Assay Buffer BA at a concentration of 4 x 10⁵ to 2 x 10⁷ cells/mL.


NOTE: A detailed kit user's guide can be found at www.millipore.com/muse.

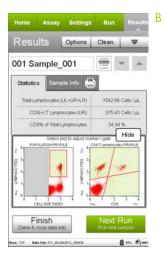
Expected Results

The Muse[™] CD8 T Cell Assay provides results for CD8 T cell lymphocytes, CD8 percent, and total lymphocyte count.

Results for each of the four quadrants are as follows:

- Upper-left quadrant: CD8(-) T&B lymphocytes [lymphocyte(+) and CD8(-)]
- Upper-right quadrant: CD8 T lymphocytes [lymphocyte(+) and CD8(+)]
- Lower-left quadrant: negative cells [lymphocyte(-) and CD8(-)]
- Lower-right quadrant: CD8(+) cells [lymphocyte(-) and CD8(+)]





Figures A and B. Example Data: Results obtained with the Muse[™] Human CD8 T Cell module for adult whole blood stained with the Muse[™] Human CD8 T Cell Kit and acquired on the Muse[™] Cell Analyzer. Figure A shows results without dot plots, while Figure B shows results with optional dot plots. The statistics show cells/µL in the original sample, population percentages, as well as total lymphocyte count and CD8 T cell percentage of lymphocytes. The first plot in Figure B shows Cell Size vs Lymphocytes and the second plot shows CD8 staining vs Lymphocytes.

The latest version of Muse[™] software, which includes all assay modules, as well as the kit user's guide, can be found at <u>www.millipore.com/muse</u>.

Related Products

For Research Use Only; not for use in diagnostic procedures.

- Muse[™] Human CD4 T Cell Kit MIM100101
- Muse[™] Human B Cell Kit MIM100103
- Muse[™] Human Lymphocyte CD69 Kit MIM100104
- Muse[™] Human Lymphocyte CD25 Kit MIM100105
- Muse[™] System Check Kit MCH100101
- Muse[™] Count & Viability Kit (100T) MCH100102
- Muse[™] Annexin V & Dead Cell Kit MCH100105



Muse and the M logo are trademarks of Merck KGaA, Darmstadt, Germany. Part No. 4600-3438 1/2013, Printed in the USA. © 2013 EMD Millipore Corporation. All rights reserved.